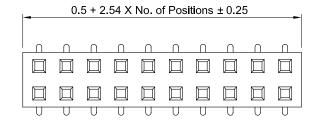
Pro Components

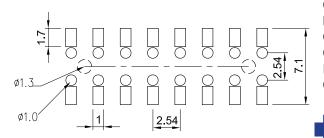
Female Header Straight, Dual Row, SMD Type FHC-SD-355068 Series



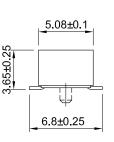
Pitch: 2.54mm

Recommended P.C. Board SMD Layout





2.54 Pin 0.5 X 0.25 2.54 X No. of Contacts - 5.08 ± 0.20 2.54 X No. of Contacts - 2.54 ± 0.25



* Contact Plating Option	Full Gold Plating	Gold Plated On Contact Area Tin Plated on Solder Area	Full Tin Plating
	G : Gold Flash G10: Gold 10u" G15: Gold 15u" G30: Gold 30u"	S: Gold Flash S10: Gold 10u" S15:Gold 15u" S30: Gold 30u"	T: Tin 100u"

General Tolerance			
X. ± 0.50	X.° ± 5°		
.X ± 0.20	.X° ± 2°		
.XX ± 0.10	.XX° ± 1°		
Units : mm			

Specifications

Current Rating: 3 Amps

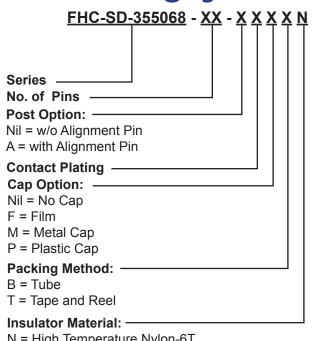
Insulator Resistance: 1000 Megohms min. Contact Resistance: 20 m ohms max. Dielectric Withstanding: AC 600V

Operating Temperature : -40°C ~ +125°C Contact Material: Phosphor Bronze

Insulator Material: Polyester, UL 94V-0, Nylon-6T

Contact Plated: See Option / Standard = Full Gold Flash

Part Numbering System



N = High Temperature Nylon-6T